
# **ORBIWELD 38S, 76S, 115S**

## Closed orbital weld heads

Handier, more efficient, effective - closed TIG orbital weld head with outstanding specifications: The ORBIWELD "S" series from Orbitalum convinces by its extremely narrow design and highly resilient through efficient liquidcooling.



Thanks to its compact dimensions, the ORBIWELD "S" series is ideal for applications, under tight spaces as they often occur in the pharmaceuticals, chemical, semiconductor and food processing industry as well as in aerospace technology.

All closed weld heads of the ORBIWELD series are manufactured from outstanding materials and characterized by a unique cooling system. The fitting clamping inserts are designed to be of high-quality, functional and durable and do not wear as rapidly as those of many of the competitors. The clamping inserts are available in small (narrow) and wide versions and can be inserted into the weld head rapidly and easily.

#### FURTHER PROPERTIES:

- Thanks to the extremely narrow design, parts with short welding lengths can also be processed
- High quality, robust housing and handles
- Highly resilient through completely liquid-cooled weld head housing
- Highly flexible hose package (length: 7.5 m/24.6 ft) with strain relief to the power source
- With a control panel integrated in the robust and stable aluminum handle of the weld head, all commands which are important for the welding can be transferred to the power source so that no additional remote control is required
- Quick change system for clamping inserts allows simple locking and releasing without tools

- Cost-effective clamping inserts
- Stable clamping locks in connection with the clamping inserts available for all tube dimensions ensure a secure and offset-free clamping and centering of the parts to be welded
- Comprehensive and customer-specific accessories program
- A folding cover at the weld head allows checking and, if necessary, readjustment of the electrode position before welding

www.orbitalum.com





Robust and stable aluminum handle with integrated control panel



Simpler inserting of the electrodes by markings for Ø 1.6/2.4mm (0.063"/0.094")



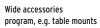
Flip-up weld head cover "FlipCover"



Stable clamping locks



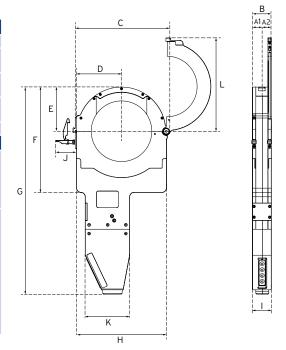
Diameter-specific aluminum clamping inserts (each of 2 half-shells) available separately




	ORBIWELD 38S				ORBIWELD 76S				ORBIWELD 115S					
DIMENSIONS	DIMENSION		ELECTRODE GAP CLAMPING INSERT*		DIMENSION		ELECTRODE GAP CLAMPING INSERT*		DIMENSION		ELECTRODE GAP			
											CLAMPING INSERT* TYPE "S"		CLAMPING INSERT+ TYPE "W"	
	[MM]	[INCH]	[MM]	[INCH]	[MM]	[INCH]	[MM]	[INCH]	[MM]	[INCH]	[MM]	[INCH]	[MM]	[INCH]
Dimension "A1"	17.00	0.669	17.50	0.689	19.00	0.748	19.00	0.748	22.75	0.896	25.00	0.984	45.75	1.801
Dimension "A2"	17.00	0.669	17.50	0.689	19.00	0.748	19.00	0.748	21.25	0.837	25.00	0.984	44.25	1.742
Dimension " <b>B</b> "	34.00	1.339	35.00	1.378	38.00	1.496	38.00	1.496	44.00	1.732	50.00	1.969	90.00	3.543
Dimension " <b>C</b> "	112.00	4.409			159.00	6.260			220.00	8.661				
Dimension " <b>D</b> "	47.50	1.870			67.50	2.657			104.00	4.094				
Dimension "E"	47.00	1.850			66.00	2.598			102.00	4.016				
Dimension "F"	144.00	5.669			187.00	7.362			244.00	9.606				
Dimension "G"	357.00	14.055			400.00	15.748			480.00	18.898				
Dimension "H"	95.00	3.740			135.00	5.315			208.00	8.189				
Dimension "I"	34.00	1.339			34.00	1.339			44.00	1.732				
Dimension "J"	55.00	2.165			55.00	2.165			55.00	2.165				
Dimension " <b>K</b> "	71.00	2.795			71.00	2.795			102.00	4.016				
Dimension "L"	110.00	4.331			153.00	6.024			216.00	8.504				

\* 2 pairs

APPLICATION AREA	ORBIWELD 38S	ORBIWELD 76S	ORBIWELD 115S
Code	826 000 001	827 000 001	828 000 001
Tube OD, min max.	3 - 38.1 mm 1/8" - 1.5"	6 - 77 mm 1/4" - 3.0"	20 - 115 mm 3/4" - 4.5"
Electrode diameter	1.6/2.4 mm .063"/.094"	1.6/2.4 mm .063"/.094"	1.6/2.4 mm .063"/.094"
Machine weight including hose package	6.9 kg 15.2 lbs	7.5 kg 16.5 lbs	9.7 kg 21.4 lbs
Hose package length	7.5 m/24.6 ft	7.5 m/24.6 ft	7.5 m/24.6 ft
SCOPE OF DELIVERY			
Including:	<ul> <li>1 orbital weld head OW 3</li> <li>1 transport case</li> <li>1 tool set</li> <li>1 feeler gauge</li> <li>1 set of operating instruction</li> </ul>	38S, OW 76S or OW 115S Ictions and spare parts list	
Suitable accessories (optionally available):	Clamping inserts, narro     Chamber insert for fitti     Inserts for arc welding     T-piece clamping insert     Electrode adapters     Table mounts     ESG electrode grinders     ORBmax residual oxyge     ORBIPURGE forming set     Hose package extension     WS2 tungsten electrode	ngs s n meter 1s	



Technical specifications are non-binding. They do not constitute any assurance of properties. We reserve the right to make changes.





ORBIWELD 115S





**ORBIWELD 38S** 





**ORBIWELD 115S** 

## Closed orbital weld heads OW S

## **ORBIWELD 38S, ORBIWELD 76S, ORBIWELD 115S**

Properties, application area, technical specifications and delivery scope, see page 38.

Clamping inserts are not included in the scope of delivery (see from page 45).

ITEM	CODE	MACHINE WEIGHT KG*	SHIPPING WEIGHT Kg
Orbital weld head OW 76S	827 000 001	7.500	16.900
Orbital weld head OW 115S	828 000 001	9.700	18.600

\* Machine weight including hose package

## Suitable accessories (optionally available):

- Clamping inserts for ORBIWELD S and ORBIWELD, see page 45
- Chamber inserts for fittings, see page 48
- Inserts for arc welding, see page 49
- T-piece clamping inserts, see page 49
- Electrode adapters, see page 49
- Table mounts, see page 51
- Welding current connection adapter set, see page 95